

E-Scooter Share Program

Queens Community Board 12 June 12th, 2024



E-Scooter Share Introduction



Micromobility Vehicles in NYC

Electric Bicycles & More

Not everything is an e-bike. Know the differences - and always ride legally and safely.

Know the difference

to wear a

helmet?

E-Bike Class 1

Electric Bike with Pedal Assist E-Bike Class 2

Electric Bike. Throttle up to 20 MPH, Operable Pedals

E-Bike Class 3

> Electric Bike. Throttle up to 25 MPH, Operable Pedals

Limited Use Motorcycle, Low-speed, 2-3 Wheels

Moped

Class C

Moped Class B

Limited Use Motorcycle, Low-speed. 2-3 Wheels

Moped Class A

Limited Use Motorcycle, Low-speed. 2-3 Wheels





for 16-17 year

cyclists

olds and working



for 16-17 year

cyclists

olds and working





Recommended



Required by law



Required by lav

How fast can I go?	20 MPH	20 MPH	25 MPH	20 MPH	30 MPH	40 MPH
Do I need a license?	No	No	No	Yes, Driver's License	Yes, Driver's License	Yes, Driver's License Endorsement
Do I need to register my bike?	No	No	No	Yes, Must be registered with NYS DMV, must have license plates & VINs	Yes, Must be registered with NYS DMV, must have license plates & VINs	Yes, Must be registered with NYS DMV, must have license plates & VINs
Where can I ride?	Bike Lanes* and streets with speed limits no greater than 30 MPH	Bike Lanes* and streets with speed limits no greater than 30 MPH	Bike Lanes* and streets with speed limits no greater than 30 MPH	Right lane and/or shoulder** (except when making a left turn)	Right lane and/or shoulder** (except when making a left turn)	Vehicular Lanes **
Do I need	Recommended for all Required	Recommended for all Required	Vos			

Required by



E-Scooters

Device with handlebars, a floorboard or seat, weighing less than 100 lbs. Can be powered by electric and/or human



15 MPH

No

No

Bike Lanes* and streets with speed limits no greater than 30 MPH

Recommended for all, Required for 16-17 year

Not Legal E-mobility Devices

The following are examples of illegal e-mobility devices

Moped (without license plate or



Electric Skateboard







Compared to private e-scooters or e-bikes, e-scooter share is heavily regulated and enforced:

- GPS geofencing restricts riding and parking
- Users register in company app
- Incidents can be reported to NYCDOT and companies
- Not used for delivery work

What is E-Scooter Share?

Network of shared e-scooters

Intended for point-to-point transportation


Increased mobility

- Additional transportation option
- Convenient for trips that are too far to walk, but too short for the subway or a car
- Connections to transit

Flexibility

- Vehicles are dockless, limiting infrastructure needs
- Users find, unlock, and lock e-scooters through smartphone apps





Program Overview



Standard Vehicles



- All e-scooters are compliant with state law and have lights, bells, kickstands, brakes, and unique vehicle ID numbers
- All e-scooters have 24/7 customer service phone number printed on them
- Speed limited to 15mph by state law

Pricing

Regular Price	BIRD	lime	veo
Cost to Unlock	\$1	\$1	\$1
Additional cost / minute	\$0.42	\$0.45 (Bronx) \$0.50 (Queens)	\$0.39
Discounted Price	\$5 per month for unlimited 45- minute rides, \$0.39 / minute afterwards	1 free 30-minute ride / day, then \$0.50 unlock and \$0.40 / minute afterwards	\$5 per month for 1 free 30- minute ride / day, \$0.20 / minute afterwards
Eligibility	 NYCHA residents Fair Fare recipients SNAP recipients WIC recipients Members of National Credit Union Administration Medicaid/Medicare Reduced-rate utility bill Senior citizens Veterans Pell Grant recipients Employees of preapproved non-profits 	 SNAP recipients WIC recipients NYCHA residents Medicaid Reduced-rate utility bill Fair Fare recipients Social security supplemental income Pell Grant recipients 	 SNAP recipients NYCHA residents

Safety Program

- Mandatory age verification and in-app safety quiz for new riders
- Beginner Mode: first 3 trips speed-limited at 10mph and cannot start in overnight hours
- Helmet give-away and in-person lessons every month
- Rider accountability and account sharing prevention
- DOT Safety Committee meets regularly with companies and amends contract safety requirements as needed



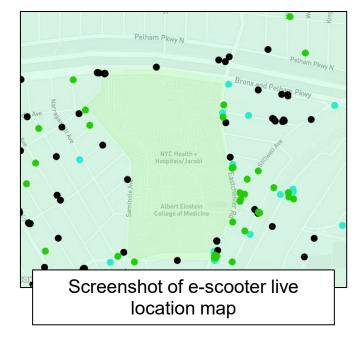


Operations & Enforcement

- DOT conducts comprehensive oversight and enforcement and work collaboratively with stakeholders to address concerns and implement appropriate enforcement tools
- Current enforcement tools include:
 - Slow zones
 - No parking zones
 - No ride zones
 - Service area borders
 - Temporal restrictions (used for large events or storms)
- DOT and companies currently testing sidewalk-riding detection technology



Screenshot of No Parking Zone in company app



Mandatory Parking Corrals

- In the busiest areas, parking corrals minimize sidewalk clutter
- Riders cannot end trip in these areas unless e-scooter is in corral
- Corral locations selected and installed by DOT with community input
- Siting criteria include ADA requirements, appropriate distances from hydrants, driveways, street vendors, and bus stops
- Corrals hold 10-15 shared e-scooters and are 15' x 6' (sidewalk) and 20' x 7' (roadbed)
- All adjacent property owners and community stakeholders notified of corral plans before installation
- DOT recorded 90% compliance in corral zones during the first 18 months of service in the East Bronx





Free-Floating Parking Zones

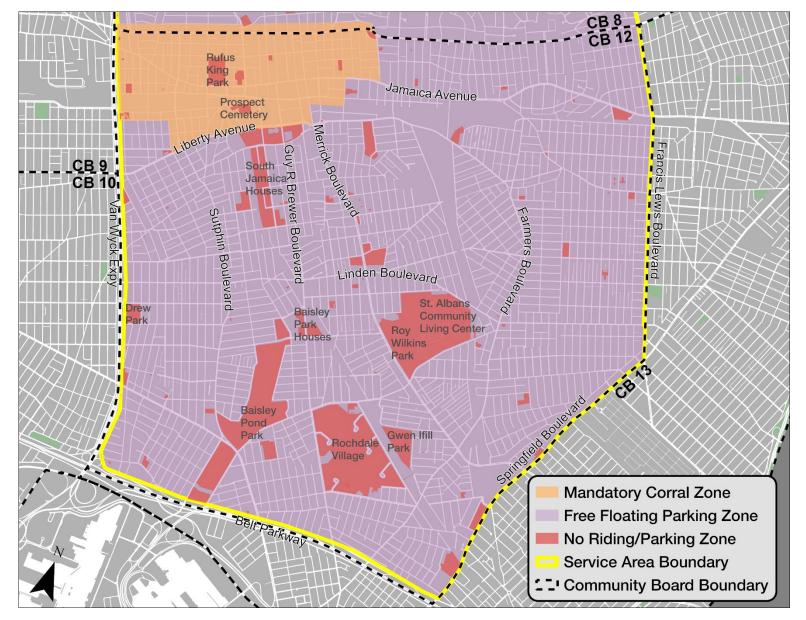
- Outside of corral corridors, riders may park e-scooter in the sidewalk furniture zone
- Riders may not:
 - Block the pedestrian path of travel (including pedestrian ramps)
 - Block driveways or curb cuts
 - Park in the roadbed or on private property
- Operators must rectify improperly parked e-scooters
- Improperly parked e-scooters can be reported directly to companies or 311



Proposal for Community Board 12



Proposed Parking and Riding Zones



- Mandatory corral zone in downtown Jamaica
- Free floating parking available in majority of neighborhoods
- No riding or parking on NYCHA campuses, Rochdale Village or in any park

Proposal for Downtown Jamaica

Corral-Only Parking Zone

- Riders will not be able to park or end their trip outside of designated corrals in the zone
- 41 corrals in Downtown Jamaica
 - 21 Sidewalk
 - 20 Roadbed (15 in existing parking spaces)
- Corrals create reliability and predictability for riders and non-riders alike
- Option to adjust additional corral zones following program launch

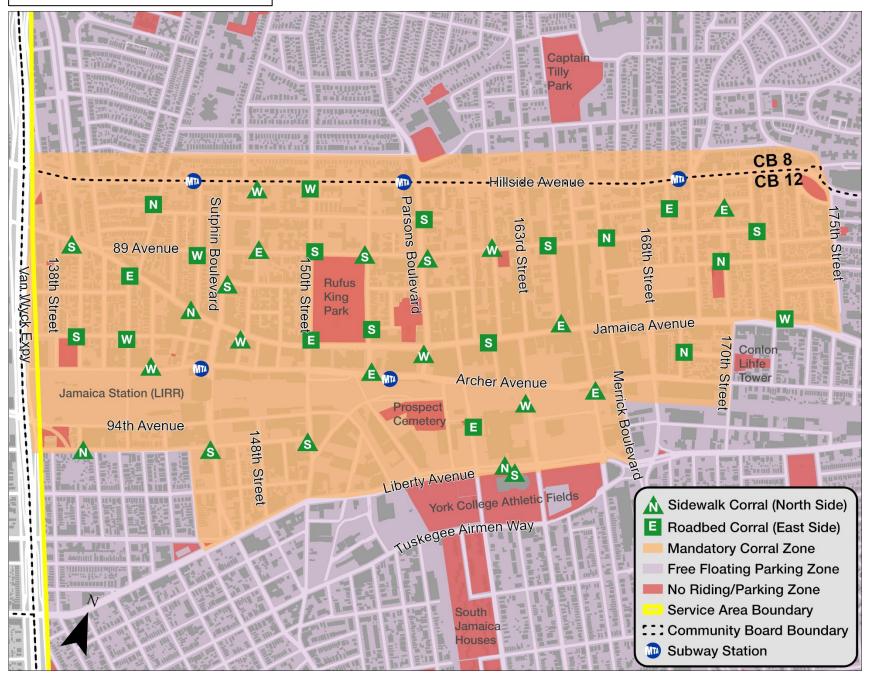
Sidewalk Riding Detection Zone

GPS enforcement of sidewalk riding – riders
who attempt to ride on the sidewalk in the
zone will receive alerts and e-scooter will slow

Proposed Corral Locations



Proposed Corral Locations



Timeline to Launch in Community Board 12

Now

- Send corral parking notifications to adjacent property owners and key stakeholders
- Implement geofencing rules
- Paint parking corrals and install signage

End of June

- Launch service with daily on-street outreach and education at key destinations and corrals
- Promote program and highlight discount pricing options via social media and through stakeholders
- Monitor ridership patterns and geofencing, implement changes as needed



Thank you! Questions?